

# 22-23 Climate Survey for Parents/Guardians

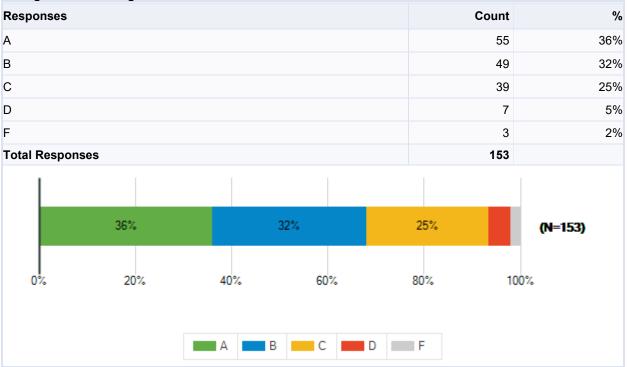
Survey Results

**Randle High School** 

Lamar Consolidated ISD February 1 - 22, 2023



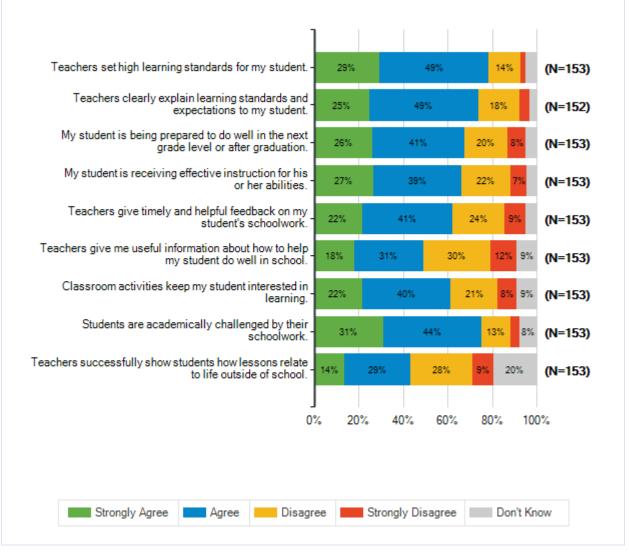
Students receive grades of A, B, C, D or F to report the quality of their work. What grade would you give the overall quality of the education at your student's school? On this scale, A represents outstanding, C is average and F is failing.



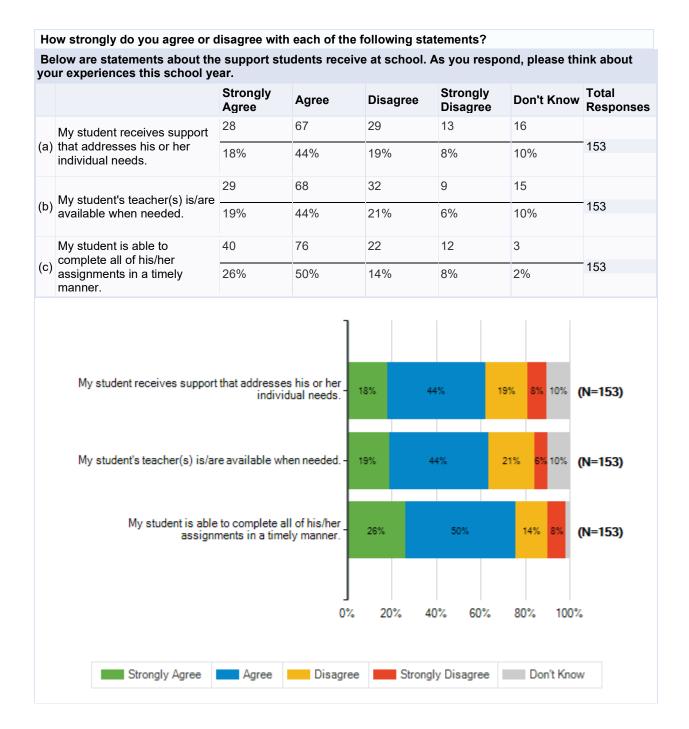
#### How strongly do you agree or disagree with each of the following statements?

Below are statements about the quality of education your student receives at this school. As you respond, please think about your experiences this school year.

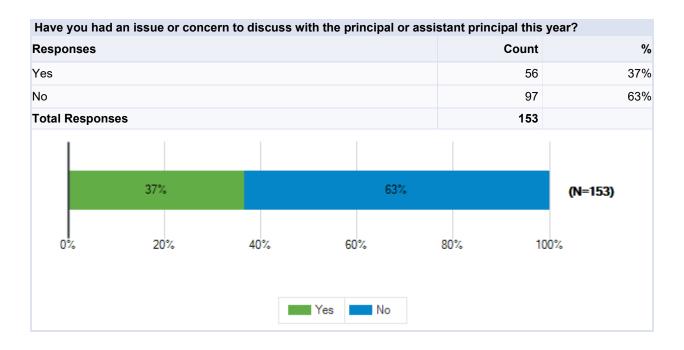
		Strongly Agree	Agree	Disagree	Strongly Disagree	Don't Know	Total Responses
	Teachers set high learning	45	75	22	3	8	
(a)	standards for my student.	29%	49%	14%	2%	5%	153
	Teachers clearly explain	38	74	28	7	5	
(b)	learning standards and expectations to my student.	25%	49%	18%	5%	3%	152
	My student is being prepared	40	63	30	12	8	
(c)	to do well in the next grade level or after graduation.	26%	41%	20%	8%	5%	153
	My student is receiving	41	60	34	11	7	
(d)	effective instruction for his or her abilities.	27%	39%	22%	7%	5%	153
	Teachers give timely and	33	62	36	14	8	153
(e)	helpful feedback on my student's schoolwork.	22%	41%	24%	9%	5%	
	Teachers give me useful	28	47	46	18	14	
(f)	information about how to help my student do well in school.	18%	31%	30%	12%	9%	153
	Classroom activities keep my	33	61	32	13	14	
(g)	student interested in learning.	22%	40%	21%	8%	9%	153
	Students are academically	48	67	20	6	12	
(h)	challenged by their schoolwork.	31%	44%	13%	4%	8%	153
	Teachers successfully show	21	45	43	14	30	
(i)	students how lessons relate to life outside of school.	14%	29%	28%	9%	20%	153



		Strongly Agree	Agree	Disagree	Strongly Disagree	Don't Know	Total Responses
	There is a teacher, counselor, or other staff member to	61	55	14	11	12	
	whom my student can go to for help with a school problem.	40%	36%	9%	7%	8%	153
	There is a teacher, counselor, or other staff member to whom my student can go to for help with a personal problem.	52	56	19	12	14	
		34%	37%	12%	8%	9%	153
	Students receive the support	33	59	34	13	13	
(c)	next grade level/life after high school.	22%	39%	22%	9%	9%	152
	This school offers students a	54	67	13	9	9	
d)	variety of extracurricular activities.	36%	44%	9%	6%	6%	152
	There is a teacher, counsel to whom my student can go There is a teacher, counsel	o to for help w	ith a school - problem. taff member	40%	36%		N=153)
	to whom my student can go to	o for help with	n a personal - problem.	34%	37%	12% 8% 9% (	N=153)
	Students receive the suppor the next grade le			22%	39% 2	2% <mark>9%</mark> 9% <b>(</b>	N=152)
	This school o	ffers students extracurricul		36%	44%	<mark>9% 6%</mark> 6% (	N=152)
			[				
			0%	20% 4	0% 60%	80% 100%	,



		Strongly Agree	Agree	Disagree	Strongly Disagree	Don't Know	Total Responses
	The principal and assistant	45	59	17	19	13	
a)	principal(s) make decisions that are in the best interests of all students.	29%	39%	11%	12%	8%	153
	The principal and assistant principal(s) clearly	49	64	17	12	11	
b)	communicate the school's goals for the upcoming school year.	32%	42%	11%	8%	7%	153
	The principal and assistant principal(s) are visible on	52	58	4	3	36	
c)	campus throughout the school day.	34%	38%	3%	2%	24%	153
	The principal and assistant	57	64	3	5	24	
d)	principal(s) are visible at school events.	37%	42%	2%	3%	16%	153
	decisions that are	in the best in	terests of all - students.	29%	39%	11% 12% 8% (	N=153)
	The principal and ass communicate the school	's goals for th	oal(s) clearly ne upcoming -	32%	42%	11% 8% 7% (	N=153)
		:	school year.				
	The principal and assista on campus th	ant principal (s roughout the	s) are visible school day.	34%	38%	24% (	N=153)
			a) are visible		42%	16%	152)
	The principal and assista	ant principal (s at sc	hool events.	37%	12.10	10%	N=153)
	The principal and assista	ant principal(s at sc	hool events.	37%		10%	N=153)

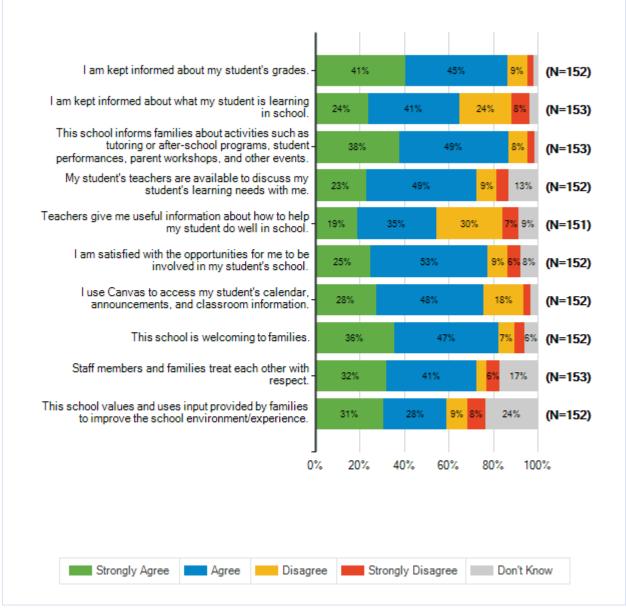


	bsp nen you have had an issue o	r concern to	o discuss wit	h a school ad	ministrator		
		Strongly Agree	Agree	Disagree	Strongly Disagree	Don't Know	Total Responses
	ha an sha waa ayalishia ta	16	22	6	12	0	
(a)	he or she was available to talk to you.	29%	39%	11%	21%	0%	56
	he or she was courteous	17	22	4	9	3	
b)	) and listened to your concerns.	31%	40%	7%	16%	5%	55
	he or she responded to	16	23	6	8	2	
(c)	<li>c) your concerns in a professional manner.</li>	29%	42%	11%	15%	4%	55
	bo or she resolved your	13	10	16	9	6	
(d)	he or she resolved your concerns.	24%	19%	30%	17%	11%	54
			,				N-30)
	he or she wa	as available to	o talk to you	29%	39%	11% 21% (	N=56)
	he or she was court	teous and liste	ened to your concerns.	31%	40%	7% 16% (	N=55)
	he or she respon	ded to your or	oncerns in a				
		professio	nal manner.	29%	42%	11% 15% (	N=55)
	he or sh	e resolved you	ur concerns	24% 19%	30%	17% 11% (	N=54)
						_	
			ل %0	6 20% 4	40% 60%	80% 100%	

#### How strongly do you agree or disagree with each of the following statements?

Below are statements about the relationship between you and your student's school. As you respond, please think about your experiences this school year.

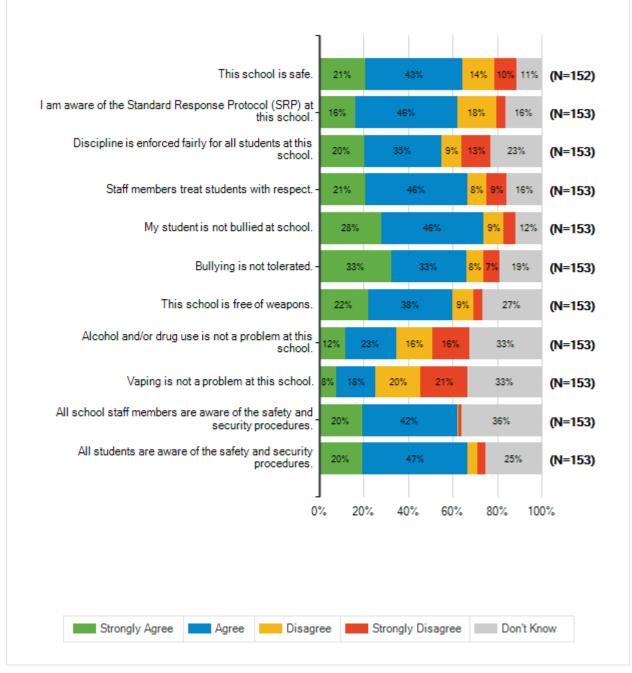
		Strongly Agree	Agree	Disagree	Strongly Disagree	Don't Know	Total Responses
	I am kept informed about my	62	69	14	4	3	
(a)	student's grades.	41%	45%	9%	3%	2%	152
	I am kept informed about	37	62	36	12	6	
b)	what my student is learning in school.	24%	41%	24%	8%	4%	153
	This school informs families about activities such as tutoring or after-school	58	75	13	5	2	
(c)	programs, student performances, parent workshops, and other events.	38%	49%	8%	3%	1%	153
	My student's teachers are	35	75	14	8	20	
(d)	available to discuss my student's learning needs with me.	23%	49%	9%	5%	13%	152
	Teachers give me useful	29	53	45	11	13	
e)	information about how to help my student do well in school.	19%	35%	30%	7%	9%	151
	I am satisfied with the	38	80	13	9	12	
(f)	opportunities for me to be involved in my student's school.	25%	53%	9%	6%	8%	152
	I use Canvas to access my	42	73	27	5	5	
(g)	student's calendar, announcements, and classroom information.	28%	48%	18%	3%	3%	152
	This ashaal is welcoming to	54	71	11	7	9	
(h)	This school is welcoming to families.	36%	47%	7%	5%	6%	152
		49	62	7	9	26	
(i)	Staff members and families treat each other with respect.	32%	41%	5%	6%	17%	153
	This school values and uses input provided by families to	47	43	14	12	36	
(j)	improve the school environment/experience.	31%	28%	9%	8%	24%	152



How strongly do you agree or disagree with each of the following statements?

Below are statements related to safety and behavior. As you respond, please think about your experiences this school year.

		Strongly Agree	Agree	Disagree	Strongly Disagree	Don't Know	Total Responses
		32	66	22	15	17	
(a)	This school is safe.	21%	43%	14%	10%	11%	152
	I am aware of the Standard	25	70	27	6	25	
(b)	Response Protocol (SRP) at this school.	16%	46%	18%	4%	16%	153
	Dissipling is optaroad fairly for	31	53	14	20	35	
(c)	Discipline is enforced fairly for all students at this school.	20%	35%	9%	13%	23%	153
	Staff members treat students	32	70	13	14	24	
(d)	with respect.	21%	46%	8%	9%	16%	153
	My student is not bullied at	43	70	14	8	18	
(e)	school.	28%	46%	9%	5%	12%	153
		50	51	12	11	29	
(f)	Bullying is not tolerated.	33%	33%	8%	7%	19%	153
	This school is free of	34	58	14	6	41	
(g)	weapons.	22%	38%	9%	4%	27%	153
	Alcohol and/or drug use is not	18	35	25	25	50	
(h)	a problem at this school.	12%	23%	16%	16%	33%	153
	Vaping is not a problem at	12	27	31	32	51	
(i)	this school.	8%	18%	20%	21%	33%	153
	All school staff members are	30	65	1	2	55	
(j)	aware of the safety and security procedures.	20%	42%	1%	1%	36%	153
	All students are aware of the	30	72	7	5	39	
(k)	safety and security procedures.	20%	47%	5%	3%	25%	153



		Strongly Agree	Agree	Disagree	Strongly Disagree	Don't Know	Total Responses
		72	69	5	3	4	
a)	My student's school is clean.	47%	45%	3%	2%	3%	153
	My student has the resources	49	74	11	7	12	
b)	needed for classes.	32%	48%	7%	5%	8%	153
	My student's school is well- maintained, with working air	69	78	2	1	3	
	conditioning and heat, adequate lighting, and well- kept grounds.	45%	51%	1%	1%	2%	153
	My	student's sch	ool is clean	47%	45	%	N=153)
		irces needed	for classes	32%	48%	7% 8% (	
	My student has the resou			3276		ľ	N=153)
	My student has the resou My student's school is well- air conditioning and he	-maintained, v at, adequate	with working	45%	51		N=153) N=153)
	My student's school is well-	-maintained, v at, adequate	with working lighting, and -		51		-

Culture and ClimateThinking about Randle High School , how strongly do you agree or disagree with each of the following statements?

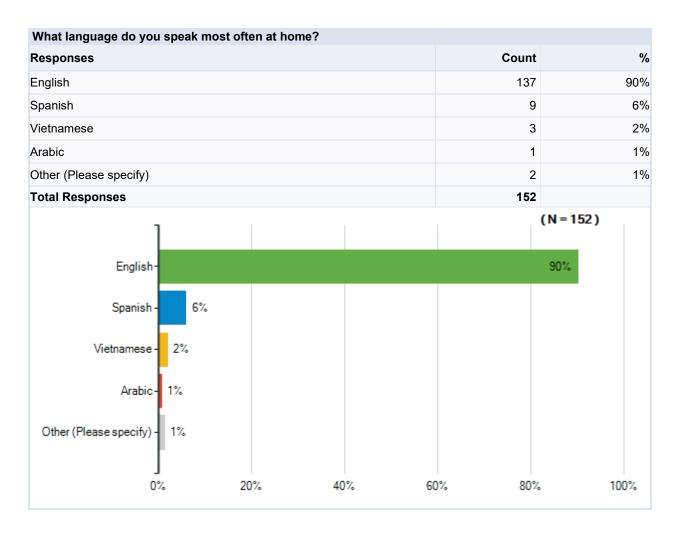
Culture and ClimateThinking about Randle High School , how strongly do you agree or disagree with each of the following statements?

		Strongly Agree	Agree	Disagree	Strongly Disagree	Don't Know	Total Responses
	School leaders and staff at my student's school are	51	66	10	6	20	
(a)	welcoming to families of all cultures.	33%	43%	7%	4%	13%	153
	School leaders and staff at my student's school are	49	69	6	7	22	
(b)	welcoming to families of all economic backgrounds.	32%	45%	4%	5%	14%	153
	School leaders and staff at my student's school are	51	68	12	5	17	
c)	welcoming to families of all races/ethnicities.	33%	44%	8%	3%	11%	153
	School leaders and staff at my student's school are	48	65	8	3	29	
d)	welcoming to families of all religions.	31%	42%	5%	2%	19%	153
	School leaders and staff at my student's school are	46	64	3	4	36	
e)	welcoming to families who speak languages other than English.	30%	42%	2%	3%	24%	153
	School leaders and staff a welcoming	at my student's	echool are				
	School leaders and staff a	at my student's	echool are				
		to families of a	Il cultures.	33%	43%	7% 13% <b>(</b>	N=153)
	School leaders and staff welcoming to families of a	at my student's	school are	33% 32%	43% 45%		N=153) N=153)
	School leaders and staff	at my student's Il economic bao at my student's	school are ckgrounds.			14% (	
	School leaders and staff a welcoming to families of a School leaders and staff a welcoming to famili School leaders and staff a	at my student's Il economic bao at my student's es of all races/o	school are ckgrounds. school are ethnicities.	32%	45%	14% () 8% 11% ()	N=153)
	School leaders and staff a welcoming to families of a School leaders and staff a welcoming to famili School leaders and staff a	at my student's Il economic bac at my student's es of all races/o at my student's to families of al at my student's	Il cultures. school are ckgrounds. school are ethnicities. school are l religions.	32% 33%	45% 44%	14% () 8% 11% () 19% ()	N=153) N=153)
	School leaders and staff a welcoming to families of a School leaders and staff a welcoming to famili School leaders and staff a welcoming School leaders and staff a	at my student's Il economic bac at my student's es of all races/o at my student's to families of al at my student's	school are ckgrounds. school are ethnicities. school are I religions. school are other than English.	32% 33% 31% 30%	45% 44% 42% 42%	14% () 8% 11% () 19% () 24% ()	N=153) N=153) N=153) N=153)
	School leaders and staff a welcoming to families of a School leaders and staff a welcoming to famili School leaders and staff a welcoming School leaders and staff a	at my student's Il economic bac at my student's es of all races/o at my student's to families of al at my student's	school are ckgrounds. school are ethnicities. school are l religions. school are other than	32% 33% 31% 30%	45% 44% 42%	14% () 8% 11% () 19% ()	N=153) N=153) N=153) N=153)

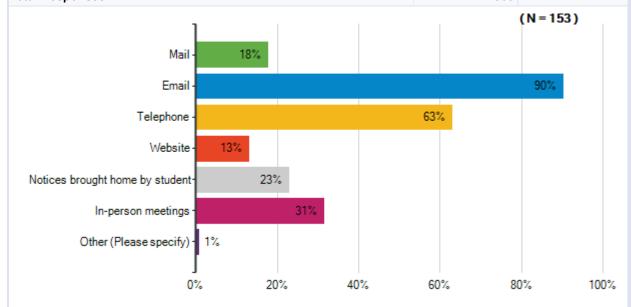
Responses				Count	%	
Pre-Kindergarten				0	0%	
Kindergarten				0	0%	
Grade 1				0	0%	
Grade 2				0	0%	
Grade 3	Grade 3					
Grade 4		0	0%			
Grade 5		0	0%			
Grade 6				0	0%	
Grade 7				0	0%	
Grade 8				0	0%	
Grade 9				45	30%	
Grade 10				53	35%	
Grade 11				52	35%	
Grade 12				0	0%	
				<b>150</b>	0%	
Total Responses				(N=		
Pre-Kindergarten - 0% Kindergarten - 0% Grade 1 - 0% Grade 2 - 0% Grade 3 - 0% Grade 5 - 0% Grade 5 - 0% Grade 6 - 0% Grade 7 - 0% Grade 8 - 0% Grade 9 - Grade 10 - Grade 11 -		35% 35%				
Grade 12 - 0%						

Responses				Count	%	
1 student				60	40%	
2 students		60	40%			
3 students	3 students					
1 students		2	1%			
5 or more students		3	2%			
Total Responses	otal Responses					
1 student - 2 students - 3 students - 4 students - 1%	17%	40%				
5 or more students - 2%	20%	40%	60%	80%	100%	

 Does your student receive any of	the following services at this	school?		
		Yes	No	Total Response
		20	131	Response
a) Special Education		13%	87%	151
		17	130	
b) English Language Learner		12%	88%	147
		32	114	
c) Gifted Education	22%	78%	146	
	31	117		
d) Disability Accommodations (504	Plan)	21%	79%	148
	Special Education- 13%	87%		(N=151)
	Special Education- 13%	87%		(N=151)
Eng	glish Language Learner - 12%	88%	88%	
	Gifted Education - 22%	78%		(N=146)
Disability Acco	ommodations (504 Plan) - 21%	79%		(N=148)
	]	« 40% 60%	0.0% 1	00%
	0% 20	° 40/° 00/°	00 % 1	00%
	Yes No			



What are the best ways for the school to communicate with you about your student's education?							
Responses	Count	%					
Mail	27	18%					
Email	138	90%					
Telephone	96	63%					
Website	20	13%					
Notices brought home by student	35	23%					
In-person meetings	48	31%					
Other (Please specify)	1	1%					
Total Unique Responses	153						
Total Responses	365						



**Note:** Multiple answers per participant possible. Percentages added may exceed 100 since a participant may select more than one answer for this question.

Responses			Cou	Int	%
Email			1	34	88%
District All-Call system (Skylert)				5	3%
District website				6	4%
Facebook				0	0%
Twitter				1	1%
Notice brought home by student				0	0%
From another parent				1	1%
From a District employee				5	3%
Local news media (TV, radio, newspaper, website)				0	0%
Other (Please specify)				1	1%
Total Responses			1	53	
1				(N=1	53)
Email -				88%	
District All-Call system (Skylert)-	3%				-
District website-	4%				
Facebook-	0%				
Twitter-	1%				
Notice brought home by student-	0%				
From another parent -	1%				
	3%				
From a District employee-	3%				
From a District employee- Local news media (TV, radio, newspaper, website) -					
Local news media (TV, radio, newspaper, website) -					